







SUZUKA® Malaysia belongs to the SUZUKA® Group, which holds manufacturing companies in Taiwan, Malaysia, and Thailand. As one of South East Asia's leading manufacturers in decorative building materials, SUZUKA® Malaysia's expertise in wall finishes dates back to its origins in the town of Suzuka, Japan, after World War II. Specializing in a wide range of stone veneers, waterproofing materials, and textured coatings, we offer durable products that are suitable for decorating and protecting both the interiors and exteriors of your homes and commercial

Not only do our products cater to buildings of various aesthetics and designs, but they also exceed international quality and safety standards. Armed with protection against UV damage, water seepage, dust, dirt and stains, we lower potential maintenance costs in the future. In addition to being an ISO 9001 certified company, we also carry a selection of SIRIM QAS certified products and a range of environmentally-friendly products certified by Singapore Green Label and SIRIM Eco

Within the past decade, we've become an international supplier to number of regions, including Australia, Saudi Arabia, Thailand, Cambodia, Qatar, the United Arab Emirates, Bahrain, Indonesia, Singapore, and West Africa.

To experience why SUZUKA® products are trusted around the world, choose from our extensive range of coatings and artificial stone veneers.



KASTONE® veneers are authentic in appearance and feel, as each piece is uniquely crafted to mirror natural stones and bricks. Comprised only of premium raw materials, our veneers' lightweight and durable nature streamlines the installation process while minimizing costs and maintenance work.

catering to any interior or exterior space.





Flat Brick













DS-192



WS-3002



WS-3003



WS-3004



WS-3005

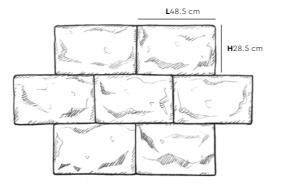


Coverage (Per Box) : 3.7 ~ 4.2 sqf Weight (Per Box) : 30 kg Pieces (Per Box) : 3 pcs

\* Please allow a +/- 5% tolerance for stone size & colour



- Arrange the stones in a zig zag pattern.
  Arrange the colors/shades randomly and evenly (you may try laying the stones on the floor first).



WS-300

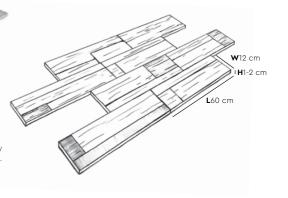


\* Please allow a +/- 5% tolerance for stone size & colour



#### Recommended **Installation Layout**

- Arrange the stones in a zig zag pattern.
  Arrange the colors/shades randomly and evenly (you may try laying the stones on the floor first).







KST-1001



KST-1002



KST-1003A



KST-1004A







DS-402 DS-403

Coverage (Per Box) : 6.9 ~ 7.6 sqf Weight (Per Box) : 26.8 kg Pieces (Per Box) : 14 pcs

15.4 kg

### Recommended Installation Layout

- Arrange the stones in a zig zag pattern.
   Arrange the colors/shades randomly and evenly (you may try laying the stones on the floor first).
- \* Please allow a +/- 5% tolerance for stone size & colour

# KST-100

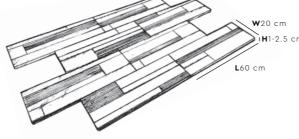


\* Please allow a +/- 5% tolerance for stone size & colour



### Recommended **Installation Layout**

- Arrange the stones in a zig zag pattern.
  Arrange the colors/shades randomly and evenly (you may try laying the stones on the floor first).







: 6.9 ~ 7.6 sqf Coverage (Per Box) Weight (Per Box) : 26.8 kg : 14 pcs Pieces (Per Box)

Corner Stone: : 5.1 ~ 5.3 f Coverage (Per Box) Weight (Per Box) : 15.4 kg Pieces (Per Box)

\* Please allow a +/- 5% tolerance for stone size & colour





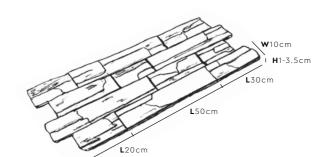


DS-001









#### Recommended Installation Layout

- Arrange the stones in a zig zag pattern.
- Arrange the colors/shades randomly and evenly (you may try laying the stones on the floor first).













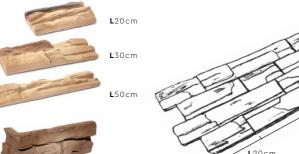
**DS-01** 

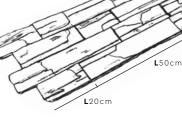
DS-016

Coverage (Per Box) : 5.9 ~ 6.5 sqf Weight (Per Box) : 23.2 kg Pieces (Per Box) : 12 pcs

5.1 ~ 5.3 f 15.5 kg

DS-017





DS-018

#### **Recommended Installation Layout**

- Arrange the stones in a zig zag pattern.
- Arrange the colors/shades randomly and evenly (you may try laying the stones on the floor first).
- \* Please allow a +/- 5% tolerance for stone size & colour

KASTONE® | DS-01







**DS-30** 

Coverage (Per Box) : 7.2 ~ 7.8 sqf Weight (Per Box) : 30.5 kg Pieces (Per Box) : 16 pcs

6.1 ~ 6.3 f 23.3 kg 16 pcs

#### **Recommended Installation Layout**

- Arrange the stones in a zig zag pattern.
- Arrange the colors/shades randomly and evenly (you may try laying the stones on the floor first).
- \* Please allow a +/- 5% tolerance for stone size & colour





DS-305



DS-303



DS-306

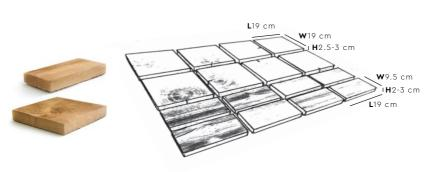
# **WS-100**

Coverage (Per Box) : 4.8 sqf Weight (Per Box) : 20.6 kg Pieces (Per Box) : 12 pcs

Please allow a +/- 5% tolerance for stone size and colour The packing coverage and length for WS-100 & WS-200 are inclusive of 1.5 cm groove lines

#### Recommended Installation Layout

• Arrange the colors/shades randomly and evenly (you may try laying the stones on the floor first).



**WS-200** 

Coverage (Per Box) : 4.6 sqf Weight (Per Box) : 19.5 kg Pieces (Per Box) : 24 pcs



WS-1001



WS-2001







WS-200 | DS-20



Coverage (Per Box) : **10.5 ~ 10.8 sqf** 

Weight (Per Box) : 33.4 kg Pieces (Per Box) : **35 pcs** 

Coverage (Per Box) : 7.5 ~ 7.8 f Weight (Per Box) : 28.6 kg Pieces (Per Box) : 40 pcs







DS-802








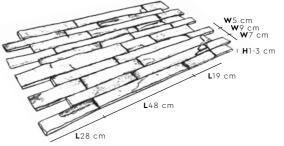


DS-808



DS-809





### **A2**: 9.0 x 28.0 cm **A3**: 9.0 x 48.0 cm **B1** : 7.0 x 19.0 cm **B2** : 7.0 x 28.0 cm **B2** : 7.0 x 48.0 cm

**C1** : 5.0 x 19.0 cm **C2**: 5.0 x 28.0 cm **C3**: 5.0 x 48.0 cm

**A1** : 9.0 x 19.0 cm

SIZES

### Recommended Installation Layout

• Arrange stones randomly. • Stones may be trimmed to fit the required size. (you may try laying the stones on the floor first).







DS-062



DS-171






Please allow a +/- 5% tolerance for stone size and colour
 The packing coverage and length for DS-06XX & DS-17X are inclusive of 1.5 cm groove lines
 This product may take longer to deliver, please contact us to find out more.



DS-172



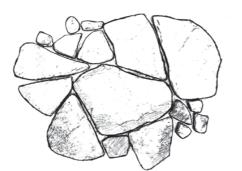












**DS-07** 

DS-074

Coverage (Per Box) : **5.9 ~ 6.3 sqf** 5.9 ~ 6.1 f Weight (Per Box) : 23.5 kg 27.8 kg Pieces (Per Box) : **12 ~ 14 pcs** 

#### **Recommended Installation Layout**

- Arrange stones randomly.
- Stones may be trimmed to fit the required size. (you may try laying the stones on the floor first).
- Please allow a +/- 5% tolerance for stone size & colour.
   The packing coverage and length for DS-07XX are inclusive of 1 cm groove lines
   This product may take longer to deliver, please contact us to find out more.

**DS-06** 

Coverage (Per Box) : 6.3 ~ 6.7 sqf Weight (Per Box) : 28.9 kg

5.1 ~ 5.3 f 24.9 kg Pieces (Per Box) : **21 ~ 24 pcs** 12 ~ 16 pcs


#### **Recommended Installation Layout**

 $\bullet \ \, \text{Arrange the colors/shades randomly and evenly (you may try laying the stones on the floor first)}.$ 





Flat Stone:

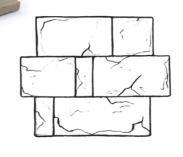


**DS-05** 

Coverage (Per Box) : 7.3 ~ 7.7 sqf Weight (Per Box) : 29.4 kg Pieces (Per Box) : **14 ~ 18 pcs** 



- · Arrange stones randomly.
- Stones may be cut to fit the required size. (you may try laying the stones on the floor first).
- \* Please allow a +/- 5% tolerance for stone size & colour
  \* This product may take longer to deliver, please contact us to find out more.






DS-053









DS-041





DS-045



DS-047



Coverage (Per Box) : 7.0 ~ 7.4 sqf Weight (Per Box) : 29.6 kg Pieces (Per Box) : **17 ~ 21 pcs** 

5.9 ~ 6.1 f 20.6 kg 8 pcs

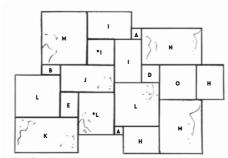
#### **Recommended Installation Layout**

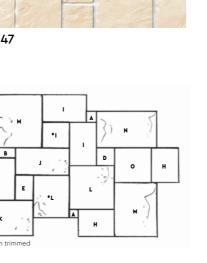
Arrange stones randomly.Stones may be trimmed to fit the required size. (you may try laying the stones on the floor first).


Please allow a +/- 5% tolerance for stone size & colour
This product may take longer to deliver, please contact us to find out more.

#### SIZES

**A**: 4.7 x 4.7 cm I : 14.5 x 24.5 cm **Q**: 20.0 x 15.0 cm **J** : 14.5 x 29.5 cm **R** : 20.0 x 35.0 cm **K**: 29.0 x 40.0 cm **S**: 15.0 x 15.0 cm T : 20.0 x 25.0 cm **L** : 29.0 x 29.0 cm **M**: 24.5 x 29.0 cm **U**: 24.0 x 10.0 cm **N**: 19.5 x 29.0 cm **V**: 24.0 x 24.0 cm **O**: 19.5 x 19.5 cm









DS-031



DS-034

# **DS-03**

Coverage (Per Box) : 6.8 ~ 7.2 sqf

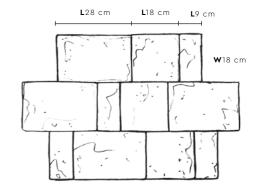
Weight (Per Box) : 30.5 kg Pieces (Per Box) : **19 ~ 23 pcs** 

4.9 ~ 5.1 f 17.5 kg

#### **Recommended Installation Layout**

 Stones may be trimmed to fit the required size. (you may try laying the stones on the floor first).

\* Please allow a +/\* 5% tolerance for stone size & colour
\* This product may take longer to deliver, please contact us to find out more.



**P**: 25.0 x 34.5 cm

**DS-03** 

KASTONE® |





Coverage (Per Box) : 6.2 ~ 6.5 sqf Weight (Per Box) : 26.7 kg

Pieces (Per Box) : **17 ~ 21 pcs** 

5.1 ~ 5.3 f 26.1 kg 16 ~ 18 pcs

**DS-024** 

4.8 ~ 5.1 f Coverage (Per Box) : 5.8 ~ 6.2 sqf Weight (Per Box) : 29.2 kg 31.7 kg Pieces (Per Box) : 20 ~ 24 pcs

**Recommended Installation Layout** 

- Arrange stones randomly.
- Stones may be trimmed to fit the required size.
  (you may try laying the stones on the floor first).
- \* Please allow a +/- 5% tolerance for stone size & colour.
  \* This product may take longer to deliver, please contact us to find out more.



DS-021



DS-024







DS-607



DS-608



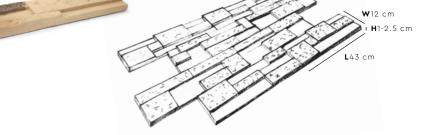
DS-609

# **DS-60**

Coverage (Per Box) : 6.1 ~ 6.5 sqf Weight (Per Box) : 25.8 kg Pieces (Per Box) : 12 pcs

### **Recommended Installation Layout**

- Arrange the stones in a zig zag pattern.
  Arrange the colors/shades randomly and evenly (you may try laying the stones on the floor first).
- Please allow a +/- 5% tolerance for stone size & colour
  This product may take longer to deliver, please contact us to find out more.















DS-117









DS-119

**PS-200** 

PS-2005

PS-2001

Coverage (Per Box) : 9.4 ~ 9.8 sqf Weight (Per Box) : 37.7 kg Pieces (Per Box) : 12 pcs



#### Coverage (Per Box) : **10.5 ~ 10.8 sqf** Weight (Per Box) : **30.3 kg** Pieces (Per Box) : 20 pcs

- Arrange the stones in a zig zag pattern.
- Arrange the colors/shades randomly and evenly
- \* Please allow a +/- 5% tolerance for stone size & colour.

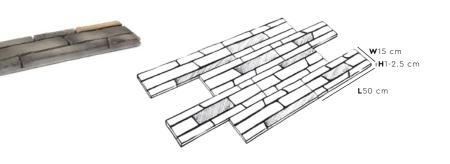
### Recommended Installation Layout

(you may try laying the stones on the floor first).

#### \* Please allow a +/- 5% tolerance for stone size & colour

Recommended Installation Layout

 Arrange the stones in a zig zag pattern. Arrange the colors/shades randomly and evenly (you may try laying the stones on the floor first).



**DS-11** 

DS-114



DS-702

DS-703



DS-091



DS-093



**DS-09** 

**DS-08** 

DS-094



Coverage (Per Box) : 5.9 ~ 6.2 sqf Weight (Per Box) : 27.7 kg Pieces (Per Box) : **10 ~ 15 pcs** 

Please allow a +/- 5% tolerance for stone size and colour
 The packing coverage and length for DS-09XX are inclusive of 1cm groove lines
 This product may take longer to deliver, please contact us to find out more.

5.1 ~ 5.3 f

29.8 kg

12 pcs

#### **Recommended Installation Layout**

- Stones may be cut to fit the required size. (you may try laying the stones on the floor first).

### SIZES

A: 8.50 x 8.50cm F: 28.0 x 18.5cm **B**: 8.50 x 18.0cm **G**:38.0 x 18.5cm

**C**:8.50 x 28.0cm **D**: 8.50 x 38.0cm

**H**:38.0 x 28.0cm I : 18.5 x 18.5cm

E: 28.0 x 28.0cm



**DS-08** 



Coverage (Per Box) : 6.2 ~ 6.6 sqf

Weight (Per Box) : 28.6 kg Pieces (Per Box) : **20 ~ 24 pcs** 

27.5 kg 15 pcs

#### **Recommended Installation Layout**

- Stones may be cut to fit the required size. (you may try laying the stones on the floor first).

\* Please allow a +/- 5% tolerance for stone size & colour.
\* This product may take longer to deliver, please contact us to find out more.







DS-081



**DS-70** 

Weight (Per Box) : 43.8 kg

Pieces (Per Box) : 12 pcs

Recommended Installation Layout

Coverage (Per Box) : 10.2 ~ 11.0 sqf

• Arrange the stones in a zig zag pattern.

 Arrange the colors/shades randomly and evenly (you may try laying the stones on the floor first).

8.3 ~ 8.7 f

33.1 kg

14 pcs

Please allow a +/- 5% tolerance for stone size and colour
This product may take longer to deliver, please contact us to find out more.









AS-5201 (M) (44cm x 12cm x 5.5cm)



AS-5201 (R) (44cm x 12cm x 5.5cm)



GM-04

GM-03

GM-01

GM-16

Coloured, cementitious and sand-based grouting, used to fill and support the joints between stones and bricks during installation. Formulated with coarse silica sand, synthetic resin, colour pigments, and water retentive additives, this durable material is applicable on any dry surface with widths between 4-15 mm.











High Durability











Coverage:

Coverage (sqf/kg)	Depth (mm)	Width (mm)
1.5 ~ 1.7 sqf/kg	0.6 ~ 0.8 cm	Random
1.4 ~ 1.6 sqf/kg	0.6 ~ 0.8 cm	Random
1.5 ~ 1.7 sqf/kg	0.9 ~ 1.1 cm	Random
1.8 ~ 2.0 sqf/kg	0.8 ~ 1.0 cm	1 cm
	1.5 ~ 1.7 sqf/kg 1.4 ~ 1.6 sqf/kg 1.5 ~ 1.7 sqf/kg	1.5 ~ 1.7 sqf/kg

Packing	Size:

Weight	Packing				
3.5 kg / pack	4 packs / box				
1.0 kg / pack	14 packs / box				

## **SUZUKA®** STONE CARE



#### • High Gloss Finish:

An acrylic solvent-based topcoat allowing colour-enhancement and a glossy finish.

#### Coverage & Packing:

High Gloss						
1L	4L	18L				
75 ~ 108sqf	301 ~ 431sqf	1,356 ~ 1,938sqf				

#### • Natural Finish:

An environmentally-friendly water-based topcoat that maintains the original color.

#### Coverage & Packing:

Natural						
1L	18L					
75 ~ 108sqf	377 ~ 538sqf	1,356 ~ 1,938sqf				

#### Suitable for:

- SUZUKA® KASTONE® & Trowel Stone
- Stone / Brick Veneer
- · Natural Stone

- \* Not recommended for pre-sealed surfaces or non-porous surfaces, such as ceramic tile, marble, granite, porcelain and terrazzo.

#### Features





**UV** Resistance

• Pebble Wash

Bricks

Concrete Imprint







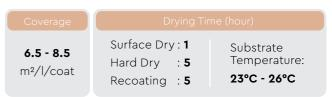
Stain Resistance & Easy Cleaning



### Superior primer for concrete, skimmed or masonry surfaces.

This sealer that has good substrate penetration abilities to increase adhesion of product to prevent chalking or peeling off.

It has excellent alkaline resistance properties that can prevent efflorescence. It is an ideal base coat for any SUZUKA® or any wall finish products.



- Excellent alkaline resistance to prevent efflorescence.
- · Good for new walls and repainting.
- · Prevents skim coat from chalking & peeling off.
- · Extremely good penetration.
- Excellent adhesion.
- Exterior and interior use.
- · Applicable with brush, roller or spray gun.

#### Suitable for:

- Masonry wall
- Brickwork
- Plaster
- Skimmed Coat
- Asbestos free substrate

Airless Spray		
Nozzle	Spray Angle Degree	Pressure
<b>1.8 - 2.0</b> mm	65° - 80°	<b>210</b> psi/150kg/cm <sup>2</sup>

23 24



# **Installation Instructions**



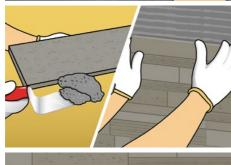
#### **Step 1 - Surface Preparation**

- Hack uniformly across the wall (using a an axe, drill, or hammer) to create a rough and pitted texture on the surface.
- B Clean the surface to ensure it is free from dirt and dust.



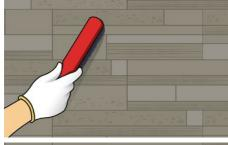
### Step 2 - Mortar Application

Apply a generous layer of mortar across the wall using the notched edge trowel, creating a "combed" surface pattern.



### Step 3 - Stone Application

Complete this step starting from the bottom of the wall & moving upwards: Apply a thick layer of mortar onto the back side of a stone. Press the stone firmly onto the mortared wall surface, holding for a few seconds. Use spacers if necessary to ensure a level arrangement.



### Step 4 - Cleaning Up

Once the stones are firmly affixed, clean the surface with a dry brush to clear the stones of any dust.



#### Step 5 - Topcoat Application (Optional)

It is recommended to apply a topcoat layer of either SUZUKA® High Gloss or SUZUKA® Natural Stone Care. This helps enhance the protection of SUZUKA® Stone Veneer against dirt, oil, grease, water stains, fungus, mold and weather conditions.

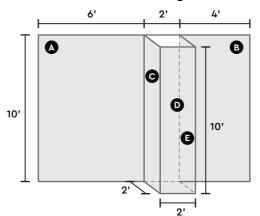


## TECHNICAL SPECIFICATIONS

		FLAT BRICK			C	ORNER BRIC	K			
Series	Dimensions (cm)	Coverage /box (sqf)	Weight /box (kg)	Pieces /box	Dimensions (cm)	Coverage /box (sqf)	Weight /box (kg)	Pieces /box	Boxes/Pallet (Flat/Corner)	m³/Pallet (Flat/Corner)
DS-19	W28.5 x L48.5 x H7	3.7 ~ 4.2	30	3	-	-	-	-	30 / -	1.28 / -
DS-17	Random	5.9 ~ 6.3	20.6	24 ~ 27	-	-	-	-	24 / -	1.00 / -
KST-100	W20 x L60	7.6 ~ 7.8	20.2	6	-	-	-	-	48 / -	1.14 / -
PS-200	W15 x L50	9.4 ~ 9.8	37.7	12	-	-	-	-	24 / -	1.34 / -
DS-11	W10 x L50	10.5 ~ 10.8	30.3	20	-	-	-	-	32 / -	0.9 / -
DS-00	W10 x L20, 30, 50	6.9 ~ 7.6	26.8	14	W10 x S6 x L15, 25	5.1 ~ 5.3	15.4	16	32 / 32	1.12 / 1.12
DS-01	W10 x L20, 30, 50	5.9 ~ 6.5	23.2	12	W10 x S6 x L15, 25	5.1 ~ 5.3	15.5	16	32 / 32	1.12 / 1.12
DS-40	W10 x L20, 30, 50	6.9 ~ 7.6	26.8	14	W10 x S6 x L15, 25	5.1 ~ 5.3	15.4	16	32 / 32	1.12 / 1.12
DS-021	Random	6.2 ~ 6.5	26.7	17 ~ 21	Random	5.1 ~ 5.3	26.1	16 ~ 18	24 / 20	1.10 / 1.10
DS-024	Random	5.8 ~ 6.2	29.2	20 ~ 24	Random	4.8 ~ 5.1	31.7	16 ~ 18	20 / 20	1.28 / 1.28
DS-30	W12 x L40	7.2 ~ 7.8	30.5	16	W12 x S10 x L20	6.1 ~ 6.3	23.3	16	24 / 24	1.28 / 1.28
DS-70	W19 x L47.5	10.2 ~ 11.0	43.8	12	W19 x S6 x L16	8.3 ~ 8.7	33.1	14	24 / 24	1.15 / 1.15
DS-03	W18 x L9, 18, 28	6.8 ~ 7.2	30.5	19 ~23	W18 x S6 x L16, 25	4.9 ~ 5.1	17.5	8	32 / 32	1.12 / 1.12
DS-04	Random	7.0 ~ 7.4	29.6	17 ~ 21	Random	5.9 ~ 6.1	20.6	8	24 / 24	1.12 / 1.12
DS-05	W19 x L10, 20, 30, 40, 50	7.3 ~ 7.7	29.4	14 ~ 18	-	-	-	-	32 / -	1.12 / -
DS-06	Random	6.3 ~ 6.7	28.9	21 ~ 24	Random	5.1 ~ 5.3	24.9	12 ~ 16	20 / 20	1.12 / 1.28
DS-07	Random	5.9 ~ 6.3	23.5	12 ~ 14	Random	5.9 ~ 6.1	27.8	7 ~ 8	24 / 20	1.10 / 1.28
DS-08	Random	6.2 ~ 6.6	28.6	20 ~ 24	Random	4.9 ~ 5.1	27.5	15	24 / 20	1.11 / 1.28
DS-09	Random	5.9 ~ 6.2	27.7	10 ~ 15	Random	5.1 ~ 5.3	29.8	12	24 / 20	1.11 / 1.28
DS-20	Random	6.2 ~ 6.5	26.1	6 ~ 9	-	-	-	-	32 / -	1.10 / -
DS-80	Random	10.5 ~ 10.8	33.4	35	Random	7.5 ~ 7.8	28.6	40	24 / 24	1.34 / 1.34
DS-60	W12 x L43	6.1 ~ 6.5	25.8	12	-	-	-	-	48 / -	1.25 / -
WS-100	W19 x L19	4.8	20.6	12	-	-	-	-	48 / -	1.05 / -
WS-200	W9.5 x L19	4.6	19.5	24	-	-	-	-	48 / -	1.05 / -
WS-300	W12 x L60	10.5 ~ 10.7	23.5	14	-	-	-	-	36 / -	1.10 / -
AS-520	W12 x L44	4.3 ~ 4.5	3.5/pc	12	-	-	-	-	-/-	-/-
*Please allow a +/- 5% tolerance for stone size & colour. *May vary in colour due to lighting conditions & printing. Please examine product samples before ordering										

<sup>\*</sup>Please allow a +/- 5% tolerance for stone size & colour. \*May vary in colour due to lighting conditions & printing. Please examine product samples before ordering.

#### Calculation of Wall Coverage:



#### Surface Dimension:

A = 10' x 6' = 60 sqf C = 10' x 2' = 20 sqf B = 10' x 4' = 40 sqf D = 10' x 2' = 20 sqf E = 10' x 2' = 20 sqf

Total = 160 sqf

#### Example for DS-04 Series:

at = 160sqf - 2(10') (height of corners) = 140sqf / 7.4' (coverage per box) = 19 boxes (estimate total box)

Corner = 2(10') / 6.1

(coverage per box)
(ooxes (estimate total box)

