

Photos of the products shown in this catalogue may vary in color due to lighting condition & printing. We suggest you examine actual product samples before ordering.

SGM-E3-2404

GRANITE **EFFECT COATING**

FOR THE EXTERIOR & INTERIOR

2

SUZUKA[®] GRANI MULTICOLOR GRANITE EFFECT COATING

GRANILYTE Page 3 - 8

GRANITTO Page 9 - 22



SUZUKA[®] Grani Multicolor vs. Real Granite

Factors	Suzuka Grani Multicolor (SGC & SGM)	Real Granite
Installation Time	Quick	Slow
Installation Ease	Simple	Difficult & requires extensive set-up
Installation Cost	Economical	Expensive
Material Cost	Economical	Expensive
Colour Control	Yes	No
Environmental-Friendliness	Non-invasive & water-based	Environmentally invasive
Safety	No risk	Risk of loosened stones falling
Customization	Yes	No
Maintenance	Economical and simple	Requires replacement & colour matching

Advantages

- One-time, multi-colour spray system
- Colours and patterns can be customized
- Resistant to stains, fungus, algae, acid and alkali
- Washable and easy to maintain

- High adhesion and anti-peeling/flaking
- Superb elasticity and is crack resistant
- Water-based and eco-friendly
- Excellent durability against weather conditions





Superior primer for concrete, skimmed or masonry surfaces.

This sealer that has good substrate penetration abilities to increase adhesion of product to prevent chalking or peeling off.

It has excellent alkaline resistance properties that can prevent efflorescence. It is an ideal base coat for any SUZUKA® or any wall finish products.

Coverage	Drying Time (hour)				
6.5 - 8.5 m²/l/coat	Surface Dry : 1 Hard Dry : 5 Recoating : 5	Substrate Temperature: 23°C - 26°C			

Features:

- Excellent alkaline resistance to prevent efflorescence.
- Good for new walls and repainting.
- Prevents skim coat from chalking & peeling off.
- Extremely good penetration.
- Excellent adhesion.
- Exterior and interior use.
- Applicable with brush, roller or spray gun.

Suitable for:

- Masonry wall
- Brickwork
- Plaster
- Skimmed Coat
- Asbestos free substrate

Nozzle 1.8 - 2.0 mm 65° - 80°

Spray Angle Degree

Pressure **210** psi/150kg/cm²

SUZUKA® GRANLYTE GRANITE EFFECT COATING



Introducing Granilyte, crafted to bring the timeless elegance and durability of natural granite look to your walls with ease. The meticulously formulated coating replicates the intricate natural beauty of granite.


Process	Material (Dilution)	Number of Coats	Time Interval Between Process	Consumption (±15%)	Tools	
1 Surface Preparation						
2 Primer	SGC – Sand Primer (Dilution: Max 3% with water)	2	4 hrs	7 – 9 m²/l/coat	Spray Gun, Roller or Brush	
3 Texture Coat	SGC Texture Coat (Dilution: Ready to use)	1 - 2	24 hrs	0.9 – 1.3 kg/m²	Spray Gun	
4 Top Coat	SGC Topcoat Satin (Dilution: Max 2% with water)	1	-	8 - 9 m²/l	Spray Gun, Roller or Brush	








SGC-G-701




SGC-G-703




SGC-G-705




SGC-G-702



SGC-G-704



SGC-G-706






SGC-S-501




SGC-S-504



SGC-S-506



SGC-S-502



SGC-S-503



SGC-S-505



SGC-S-507

SUZUKA® GRANILYTE

SGC

SUZUKA® GRANITE EFFECT COATING

SGM uses high-performance and environmentally-friendly technology. Its water-based coating packages itself into individual capsules, allowing each to contain its own unique formula and colour.

This creates a one-time multi-colour spray system that is not only durable, but also effective in mirroring the authentic granite texture.






SGM Application Process


Process	Material (Mixing Weight Ratio)	Number of Coats	Time Interval Between Process	Consumption (±15%)	Tools	
1 Surface Preparation	Surface needs to be dry and free from dirt, oil, and foreign matter. Surface unevenness, including cracks, will need to be treated with cement filler.					
2 Primer	EM Primer : Water 100 : 0 - 5	1	4 hrs	7 – 9 m²/l	Spray Gun, Roller or Brush	
3 Texture Coating	SGM Body Coat : Water 100 : 0 - 5	1	24 hrs	3 – 3.5 kg/m²	Spray Gun	
	SGM Base Color : Water 100 : 0 - 2	2	4 hrs	6 – 7 m²/l	Spray Gun, Roller or Brush	
	SGM Texture Coat	1 - 2	24 hrs	0.5 – 0.8 kg/m²	Spray Gun	
4 Top Coat	SGM Topcoat Satin: Water 100 : 0 - 2	1	-	8 - 9 m²/l	Spray Gun, Roller or Brush	




SGM Coating System



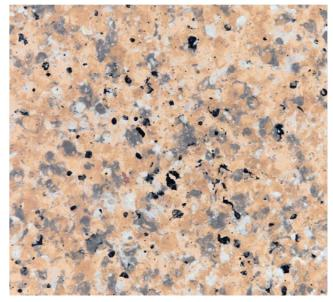




SGM-G-101




SGM-G-103




SGM-G-105




SGM-G-102




SGM-G-104



SGM-G-106







SGM-G-109




SGM-G-111



SGM-G-113




SGM-G-108



SGM-G-110




SGM-G-112




SGM-G-114



SGM-G-115




SGM-G-117



SGM-G-119



SGM-G-121



SGM-G-116



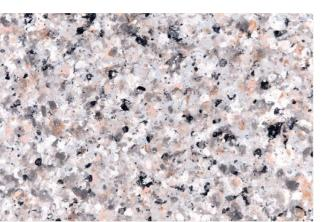
SGM-G-118



SGM-G-120




SGM-G-122









SGM-G-125




SGM-G-127




SGM-G-129



SGM-G-124




SGM-G-126





SGM-G-128




SGM-G-130








SGM-G-131




SGM-G-133



SGM-G-135



SGM-G-137




SGM-G-132



SGM-G-134



SGM-G-136




SGM-G-138




SGM-G-139




SGM-G-141



SGM-G-143




SGM-G-145




SGM-G-140



SGM-G-142



SGM-G-144



SGM-G-146









SGM-S-301






SGM-S-302



SGM-S-303



SGM-S-305




SGM-S-307




SGM-S-309






SGM-S-304




SGM-S-306

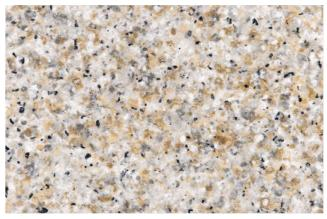


SGM-S-308



SGM-S-310






SGM-S-311




SGM-S-313



SGM-S-315



SGM-S-317



SGM-S-312



SGM-S-314



SGM-S-316



SGM-S-318