





 $\mathbf{02}$

WALL FINISH PROFESSIONALS TAIWAN . MALAYSIA





suzuka.com.my

Of suzuka.group | Hotline : +6012-258 7388

Photos of the products shown in this catalogue may vary in color due to lighting condition & printing. We suggest you examine actual product samples before ordering.

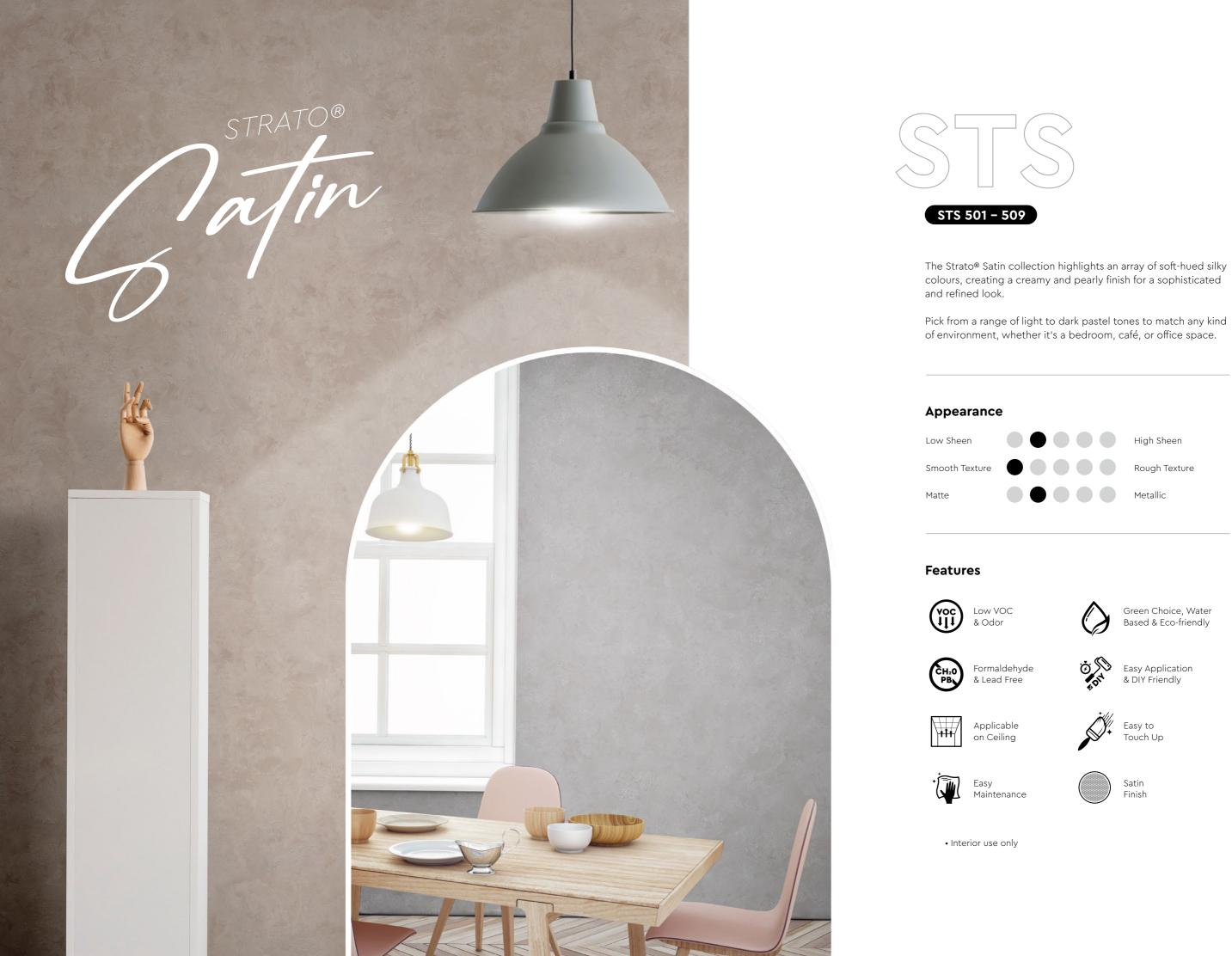



SATIN-E2-2312

NISH SION 5

1977








STS-501 Floral White





STS-502 Seashell



STS-503 Misty Rose

All color shown are as close to the actual Suzuka® Strato® colors as modern printing techniques permit, nonetheless, there are still color/tone differences.

We highly recommend seeing actual samples before ordering.







All color shown are as close to the actual Suzuka® Strato® colors as modern printing techniques permit, nonetheless, there are still color/tone differences.

We highly recommend seeing actual samples before ordering.





STS-504 Peach Puff



STS-505 Milky Latte



STS-506 Ash Blonde



All color shown are as close to the actual Suzuka® Strato® colors as modern printing techniques permit, nonetheless, there are still color/tone differences.

We highly recommend seeing actual samples before ordering.

STS-505 Milky Latte



STS-507 Slate Grey



STS-508 Pale Green



STS-509 Rust



<text>

Superior primer for concrete, skimmed or masonry surfaces.

Surface Dry :1 Hard Dry :5 Recoating :5

• Excellent alkaline resistance to prevent efflorescence.

• Prevents skim coat from chalking & peeling off.

• Applicable with brush, roller or spray gun.

Substrate Temperature: 23°C - 26°C

• Good for new walls and repainting.

• Extremely good penetration.

Spray Angle Degree

65° - 80°

Excellent adhesion.Exterior and interior use.

This sealer that has good substrate penetration abilities to increase adhesion of product to prevent chalking or peeling off. It has excellent alkaline resistance properties that can prevent efflorescence. It is an ideal base coat for any SUZUKA® or any wall finish products.

Nozzle

1.8 - 2.0 mm

Features:

6.5 - 8.5

m²/l/coat

Suitable for:

Brickwork

Plaster

Masonry wall

• Skimmed Coat

• Asbestos free substrate



Pressure

210 psi/150kg/cm²



Packing Data

1L	Primer
1L	Texture Coat

* Piccolo tool is sold separately

Coverage (per set)	
WALL	6 - 7 sqm
CEILING	5 - 6 sqm

9

Strato® Satin Application Technique

Application Video



Preparation:

Cover the edges of surface that won't be painted by masking it with tape, paper or plastic.
Clean up the wall surface to ensure it is free from dirt and dust.



Primer

Roll 2 layers of primer on the entire surface. Allow 30 minutes to dry between the layers. (The primer can be diluted with maximum 5% of clean water)

Tool: Roller



2 Sanding

Sand the entire surface in circular motion to ensure the surface is smooth.

Tool: 600 Grit Sand Paper



3 Texture Coat



Scrape texture coat evenly onto the surface.

Tool: Stainless Steel Trowel

Step B : Piccolo

Use piccolo tool to create texture effects by moving with random motion. Let dry for 30 to 40 minutes.

Tool: Piccolo Tool

IMPORTANT:

Color may vary on application technique & amount of material used.



Tools: Roller, Sand Paper (600 Grit) Trowel & Piccolo Tool